





Adaptive estimation for Weakly Dependent Functional Times Series

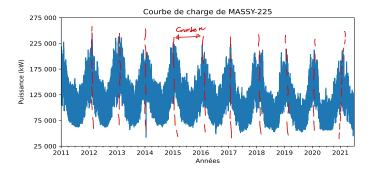
Hassan MAISSORO, Valentin PATILEA and Myriam VIMOND

FDA Workshop, Lille, 14th-15th March 2024

Introduction (1/3)

Example of a connection point for the extraction and injection of electricity

▶ A set of *N* time-dependent curves, $X_n : [0,1] \to \mathbb{R}$, $n = 1 \dots N$.



- ► The trajectories are irregular.
- ▶ We observe each curve every 10 mins + measurement errors.
- Regularity and final goal should be considered in reconstruction.

Introduction (2/3)

Observation scheme

For $n = 1, ..., N, X_n$ is measured with error at discrete, randomly sampled points :

$$Y_{n,k} = X_n(T_{n,k}) + \sigma(T_{n,k})\varepsilon_{n,k}, \quad 1 \le k \le M_n,$$

- ▶ $\{X_n\}$ is a stationary process of $\mathcal{H} = \mathbb{L}^2[0,1]$,
- ▶ $M_1, \ldots, M_N \stackrel{i.i.d.}{\sim} M$ with expectation λ ,
- ▶ the observation times $T_{n,k} \sim T$ are i.i.d.,
- \triangleright $\varepsilon_{n,k} \sim \epsilon$ are independent centered errors,
- ▶ $\{X_n\}$, $\{M_n\}$, $\{\varepsilon_{n,k}\}$, and $\{T_{n,k}\}$ are mutually independent.

Introduction (3/3)

Motivation

We aim to estimate the local regularity parameters of the trajectories for FTS in the context of weak dependency.

Using dependent curves measured with noise at random discrete points, our goal is to perform adaptive estimation of :

- mean and autocovariance kernel functions,
- depth functions, etc.
 - ► The concept of local regularity was considered by GOLOVKINE ET AL., (2022) for i.i.d. functional data.
 - For FTS, mean and autocovariance estimators have already been considered by RuBìn AND PANARETOS (2020) under the hypothesis that these functions admit at least one derivative.
 - ▶ We extend the results of GOLOVKINE ET AL., (2022) to FTS to perform estimates that adapt to the local regularity.

Outline

- Introduction
- 2 Local regularity parameters
 - Definition and estimation
 - Weak dependency assumption
 - Concentration bounds
 - Application
- Applications
- Take home message

Local regularity parameters (1/5)

Definition and estimation

Definition. The process X admits a *local regularity* at $t \in I$, with local exponent $H_t \in (0,1)$ and Hölder constant $L_t > 0$, if

$$\mathbb{E}\left[\left(X(u)-X(v)\right)^2\right]\approx \frac{L_t^2}{|u-v|^{2H_t}},$$

for all u, v satisfying $t - \Delta/2 \le u \le t \le v \le t + \Delta/2$ for some $\Delta > 0$.

Local regularity parameters (1/5)

Definition and estimation

Definition. The process X admits a *local regularity* at $t \in I$, with local exponent $H_t \in (0,1)$ and Hölder constant $L_t > 0$, if

$$\mathbb{E}\left[\left(X(u)-X(v)\right)^2\right]\approx L_t^2|u-v|^{2H_t},$$

for all u, v satisfying $t - \Delta/2 \le u \le t \le v \le t + \Delta/2$ for some $\Delta > 0$.

Estimation. We use some nonparametric estimates X_n to recover the X_n 's. For any u, v close to t, let

$$\widehat{\theta}(u,v) = \frac{1}{N} \sum_{n=1}^{N} \left\{ \widetilde{X}_n(v) - \widetilde{X}_n(u) \right\}^2.$$

Our estimators of H_t and L_t^2 are defined as empirical counterparts of their respective definition. Let $t_1 = t - \Delta/2$, $t_3 = t + \Delta/2$. The estimators of H_t and L_t^2 are

$$\widehat{\pmb{H}}_t = \frac{\log(\widehat{\theta}(t_1,t_3)) - \log(\widehat{\theta}(t_1,t))}{2\log(2)} \qquad \text{and} \qquad \widehat{\pmb{L}}_t^2 = \frac{\widehat{\theta}\left(t_1,t_3\right)}{\Lambda^2\widehat{\pmb{H}}_t}.$$

Local regularity parameters (2/5)

Weak dependency assumption

Let $\{X_n\}_{n\in\mathbb{Z}}$ be a stationary FTS, with continuous paths, on I=[0,1] :

- $(\mathcal{H}, \langle \cdot, \cdot \rangle_{\mathcal{H}})$: space of square integrable functions;
- \triangleright $(\mathcal{C}, \|\cdot\|_{\infty})$: space of continuous functions on I.

The space $\mathbb{L}^p_{\mathcal{C}}$ is the space of $\mathcal{C}-\text{valued}$ random element X such that

$$\nu_p(\|X\|_{\infty}^p) = (\mathbb{E}[\|X\|_{\infty}^p])^{1/p} < \infty.$$

- ▶ Weak dependency assumption : $\{X_n\}_n$ is $\mathbb{L}^p_{\mathcal{C}}$ m-approximable.
- ▶ \mathbb{L}^p m-approximation for \mathcal{H} —valued functional data was introduced by $H\ddot{O}RMANN$ and KOKOSZKA (2010).
- ▶ We need a dependency type of $\{X_n\}$ that can be inherited by $\{X_n(t)\}$ because we are studying $\{X_n\}$ locally at $t \in I$ and such we use $\|\cdot\|_{\infty}$ instead of $\|\cdot\|_{\mathcal{H}}$.

Example. FAR(1) is $\mathbb{L}^p_{\mathcal{C}}$ – m-approximable.

Local regularity parameters (3/5)

Concentration bounds

- ▶ Let $\{X_n\}$ be $\mathbb{L}^4_{\mathcal{C}}$ m-approximable.
- Assume that the \mathbb{L}^2 -risk of smoothing is suitably bounded.

Then, for some $\varphi, \psi \in (0,1)$ such that

$$6L_t^2\Delta^{-2\varphi}\varphi|log\Delta|<\psi,$$

and for λ large enough, we have :

$$\begin{split} \mathbb{P}\left(\left|\widehat{H_t} - H_t\right| > \varphi\right) &\leq \frac{\mathfrak{f}_1}{N\varphi^2\Delta^{4H_t}} + 4\mathfrak{b} \exp\left(-\mathfrak{f}_2 N\varphi^2\Delta^{4H_t}\right), \\ \mathbb{P}\left(\left|\widehat{L_t^2} - L_t^2\right| > \psi\right) &\leq \frac{\mathfrak{g}_1}{N\psi^2\Delta^{4H_t+4\varphi}} + \frac{\mathfrak{f}_1}{N\varphi^2\Delta^{4H_t}} \\ &\quad + 4\mathfrak{b} \exp\left(-\mathfrak{f}_2 N\varphi^2\Delta^{4H_t}\right) + 2\mathfrak{b} \exp\left(-\mathfrak{g}_2 N\psi^2\Delta^{4H_t+4\varphi}\right). \end{split}$$

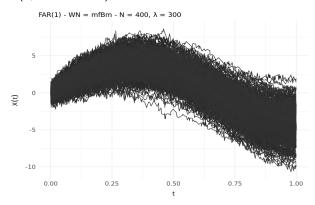
where $\mathfrak{b}>0$ is a constant and $\mathfrak{f}_1,\mathfrak{f}_2,\mathfrak{g}_1,\mathfrak{g}_2>0$ are also constants depending on the dependence measure.

Local regularity parameters (4/5)

Application: sample paths of a FAR(1)

We simulate a FAR(1) where the WN are i.i.d. multifractional Brownian motion (see ${
m STOEV}$ and ${
m TaQQU}$ (2006)) paths with :

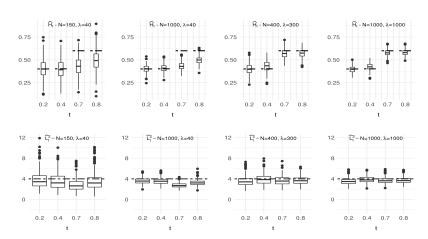
- ▶ a logistic H_t function and $L_t^2 = 4$,
- ▶ a kernel $\beta(s,t) = \kappa_c \exp(-(s+2t)^2)$, with $\kappa_c = 1.13$,
- ightharpoonup and $\epsilon \sim \mathcal{N}(0, \sigma^2 = 0.0625)$.



Local regularity parameters (5/5)

Application: estimation of local regularity parameters

Estimation of H_t and L_t^2 at $t \in \{0.2, 0.4, 0.7, 0.8\}$ based on 400 Monté-Carlo sample. Obtained reasonably good results :



Applications

- Introduction
- 2 Local regularity parameters
- 3 Applications
- Take home message

Applications (1/5)

Adaptive mean function estimation. Let $\mu(t) = \mathbb{E}(X_n(t))$ be the mean function of the stationary process $\{X_n\}$.

- A naive estimator of $\mu(t)$: $\widehat{\mu}_N(t;h) = N^{-1}(\widehat{X}_1(t;h) + \cdots + \widehat{X}_N(t;h))$, where $\widehat{X}_n(t;h)$ is a nonparametric estimator of X_n , and h a bandwidth.
- ▶ The objective : estimation of $\mu(t)$ by selection of h according to the local regularity of $\{X_n\}$ at time t and selection of the relevant curves of the sample.
- ▶ The proposed estimator is $\widehat{\mu}_N(t; h_{\mu}^*)$, with

$$\widehat{\mu}_N(t;h) = \sum_{n=1}^N \frac{\pi_n(t;h)}{P_N(t;h)} \widehat{X}_n(t;h) \quad \text{where} \quad P_N(t;h) = \sum_{n=1}^N \pi_n(t;h)$$

 $\pi_n(t;h)=1$ if there is at least one $T_{n,i}\in[t-h,t+h]$ and 0 otherwise.

 $lackbox{ }h_{\mu}^{st}$ minimises a sharp upper bound of the quadratic risk of $\mu(t)$.

Adaptive autocovariance function estimation.

▶ The objective : The same methodology is developed for the autocovariance function for lag- ℓ , $\ell > 0$.

Applications (2/5)

Adaptive mean function estimation. More precisely, we consider

$$\mathbb{E}_{M,T}\left[(\widehat{\mu}_N(t;h)-\mu(t))^2\right] \leq 2R_{\mu}(t;h), \quad \text{where}$$

$$R_{\mu}(t;h) = L_t^2 h^{2H_t} \mathbb{B}(t;h,2H_t) + \sigma^2(t) \mathbb{V}_{\mu}(t;h) + \mathbb{D}_{\mu}(t;h)/P_N(t;h),$$
 and define
$$h_{\mu}^* \in \text{arg min } \widehat{R}_{\mu}(t;h) \quad \text{with} \quad \widehat{R}_{\mu}(t;h) = R_{\mu}(t;h,\widehat{H}_t,\widehat{L}_t^2,\widehat{\sigma}^2(t)).$$

Let $t \in I$. Under some assumptions we have

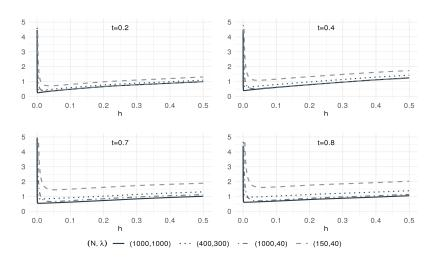
$$\begin{split} \widehat{R}_{\mu}(t;h) &= \mathcal{O}_{\mathbb{P}} \left\{ h^{2H_t} + (N\lambda h)^{-1} + N^{-1} \right\}, \\ h_{\mu}^* &= \mathcal{O}_{\mathbb{P}} \left\{ (N\lambda)^{-\frac{1}{1+2H_t}} \right\}, \end{split}$$

and the estimator $\widehat{\mu}_N(t; h_{\mu}^*)$ satisfies

$$\widehat{\mu}_{N}^{*}(t) - \mu(t) = \mathcal{O}_{\mathbb{P}}\left\{ (N\lambda)^{-\frac{H_{t}}{1+2H_{t}}} + N^{-1/2} \right\}.$$

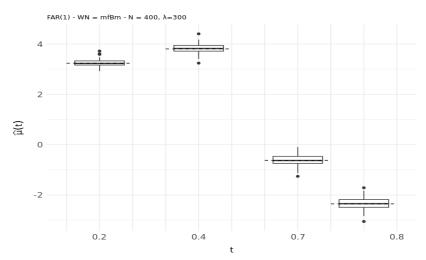
Applications (3/5)

Adaptive mean function estimation. Average of the $\widehat{R}_{\mu}(t;h)$ over 400 independent replications.



Applications (4/5)

Adaptive mean function estimation. Estimates for N=400 and $\lambda=300$ over 100 replications.

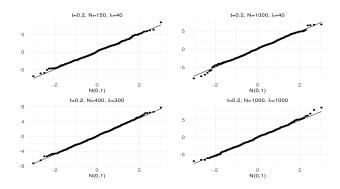


Applications (5/5)

Adaptive mean function estimation. Pointwise asymptotic distribution.

Let $t\in I$. Let $h_N\in\mathcal{H}_N$, $N\geq 1$, such that $(N\lambda)^{1/(2H_t+1)}h_N\to 0$. Under some assumptions we have

$$\sqrt{P_N(t;h_N)}\left\{\widehat{\mu}_N(t;h_N)-\mu(t)\right\} \stackrel{d}{\longrightarrow} \mathcal{N}\left(0,\mathcal{V}_\mu(t)\right),$$



Take home message

- Estimation of local regularity for FTS.
 - Local regularity parameters are : exponent H_t and Hölder constant L_t^2 .
 - Exponential bound for the concentration of the estimators of H_t and L_t^2 under L_C^4 m-approximation.
 - The simulations show that \widehat{H}_t and \widehat{L}_t^2 give satisfactory results.
- Adaptive estimation of the mean and autocovariance functions.
 - Optimal smoothing parameter used to reconstruct curves depends on the final goal.
 - Pointwise asymptotic distribution for the mean function estimator.
 - Simulations show satisfactory results.
- Work in progress : Optimal prediction...
- Perspectives :
 - Adaptive estimators for anomaly detection,
 - Robust prediction model, etc.

Thanks for your attention!